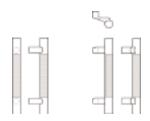


Our expertly fitted and sewn leather is available in a flush wrap style. The clean lines of this model create a classic design shown here in black English Bridle leather. The leather fits neatly into the surface of the metal grip providing a smooth transition to solid metal ends and the comfortable feel of genuine leather. It is available in both English Bridle and Upholstery leather in a variety of colors. See page 86 for leather color selection and more information.

## **Flush Leather**

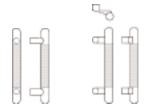
straight & offset pulls



## **Pulls - Square Ends**

Pull No.	Post	Diameter	CTC*
RM6300	Straight	1"	10", 12"
RM6310	Straight	1¼"	12", 16"
RM6320	Straight	1½"	12", 16"
RM6330	Offset	1"	10", 12"
RM6340	Offset	1¼"	12", 16"
RM6350	Offset	1½"	12", 16"

Up to 96" CTC available with mid-post.

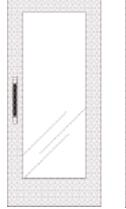


## Pulls - Round Ends


Pull No.	Post	Diameter	CTC*
RM6304	Straight	1"	10", 12"
RM6314	Straight	1%"	12", 16"
RM6324	Straight	1½"	12", 16"
RM6334	Offset	1"	10", 12"
RM6344	Offset	1%"	12", 16"
RM6354	Offset	1½"	12", 16"

Up to 96" CTC available with mid-post.

## **Application Suggestions**







© 2006 Rockwood Manufacturing Company

**Base Metal:** Brass, bronze, stainless steel **Options:** Over 96" available on select finishes.