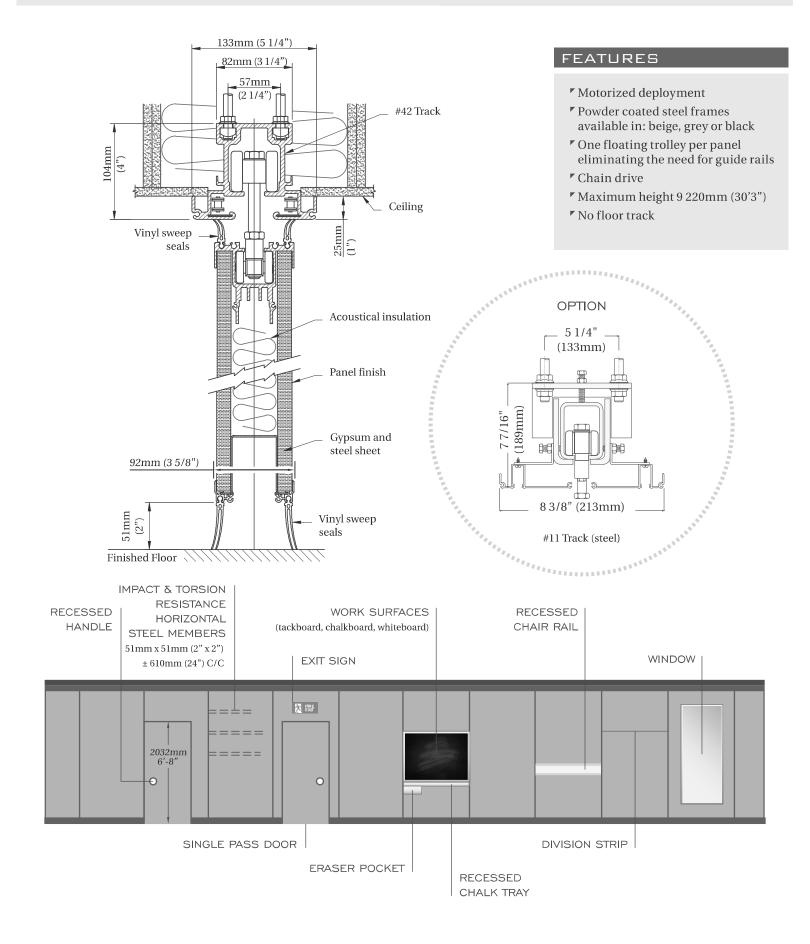
5900 SERIES - MOTORIZED PARTITIONS AVAILABLE STC: 43, 47, 49, 50





EXTENDED

5900 SERIES - MOTORIZED PARTITIONS AVAILABLE STC: 43, 47, 49, 50 CORFLEX

# Panel + 305mm (12") Solid blocking required at both ends, by others 100mm (4") / panel + 216mm (8 1/2") Solid blocking required at both ends, by others Panel joint Bulb seals

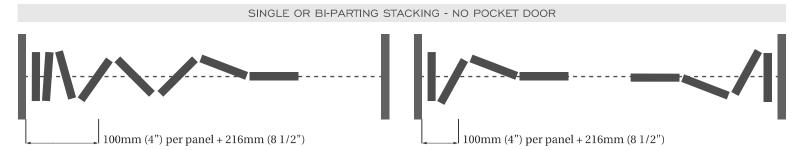
ANGLE JAMB

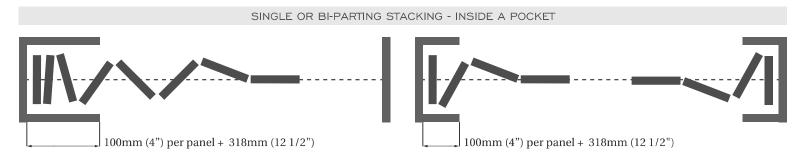
# LAYOUT OPTIONS

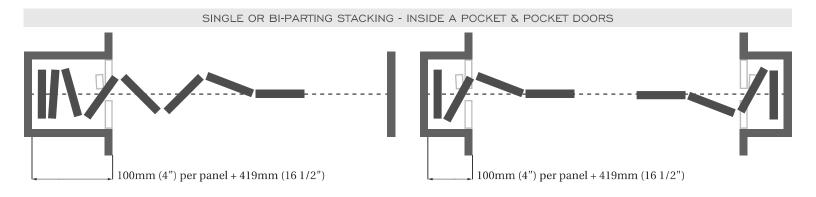
STACK FORMULAS

STACKED

Maximum panel width: 1,219mm (4'0")



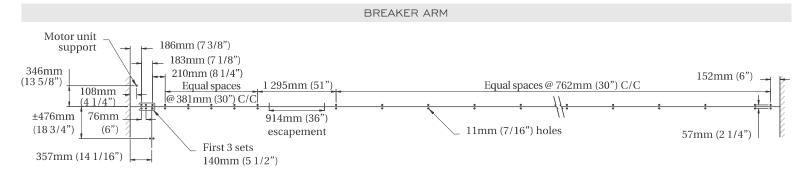




5900 SERIES - MOTORIZED PARTITIONS AVAILABLE STC: 43, 47, 49, 50

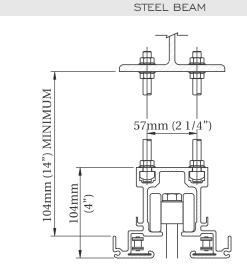


# TYPICAL HANGER ROD LAYOUT

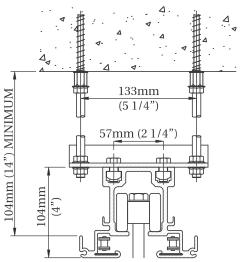


### PULL AHEAD Motor unit 186mm (73/8") support 183mm (7 1/8") 346mm 210mm (8 1/4") 152mm (6") (135/8")Equal spaces Equal spaces @ 762mm (30") C/C 295mm (51 108mm @ 381mm (3ρ") C/C (41/4")76mm ±476mm 914mm (36") 95mm (183/4")(6")escapement 11mm (7/16") holes (33/4")133mm (5 1/4") First 3 sets 273mm (10 3/4") 140mm (5 1/2")

# TRACK AND HANGING DETAILS



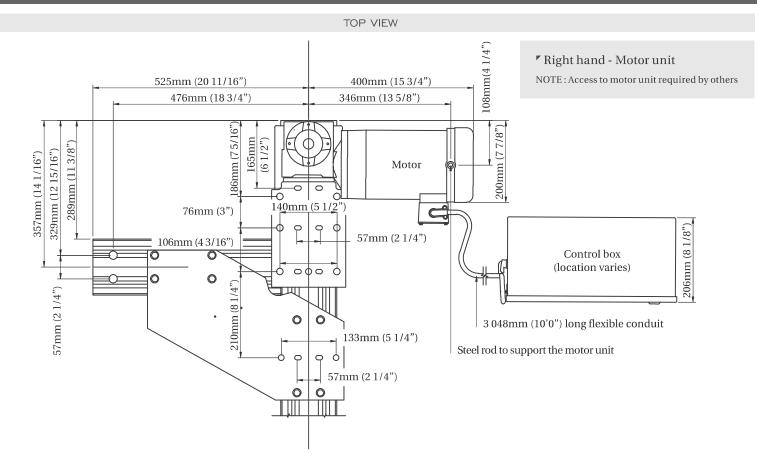




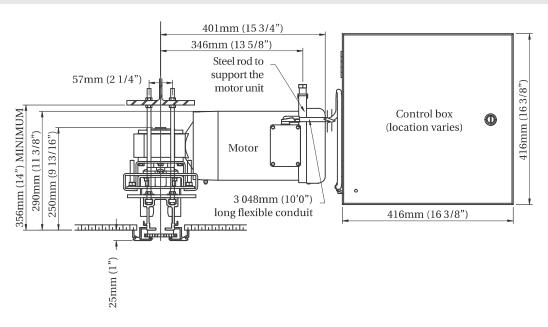
5900 SERIES - MOTORIZED PARTITIONS AVAILABLE STC: 43, 47, 49, 50



# MOTOR UNIT / BREAKER ARM



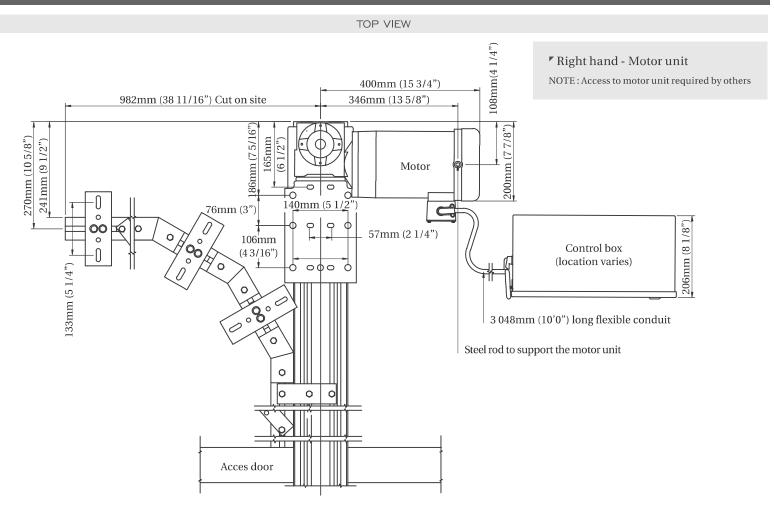
### FRONT VIEW



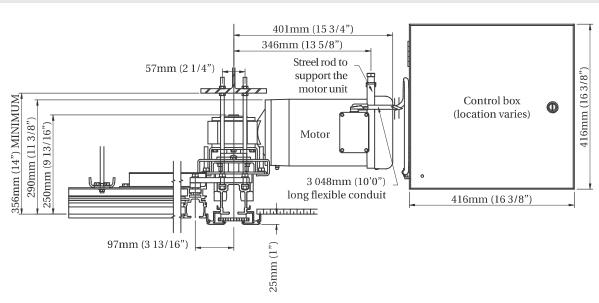
5900 SERIES - MOTORIZED PARTITIONS AVAILABLE STC: 43, 47, 49, 50

# CORFLEX

# MOTOR UNIT / PULL AHEAD



### FRONT VIEW



5900 SERIES - MOTORIZED PARTITIONS AVAILABLE STC: 43, 47, 49, 50



# CONTINUOUSLY HINGED PANELS

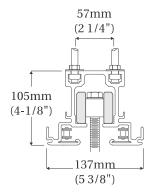
SERIES 5900					
STC	43	47	49	50	
KG PER M²	30,0	34,2	43,1	48,9	
LB PER FT <sup>2</sup>	6,1	7,0	8,8	10,0	

# TRACK AND SUSPENSIONS

#42 TRACK SYSTEM

# **Motorized partitions**

Maximum load per panel: 409 kg (900 lb)



# # I I TRACK SYSTEM

# **Motorized partitions**

Steel Track

Maximum load per panel: 795 kg (1,750 lb)

