



Victorian Style: Steep and multi-facetedCrroofline, towers, wood siding in vibrantorcolors, wrap-around porch, decorative trim.de

Craftsman Style: Low-pitched gabled or hip roofs, bands of casement windows, decorative glass, natural materials.

True To Form

Architectural style is what gives a home character. The charm of bungalows. The geometric patterns of mid-century minimalism. History revisited in Georgian revivals and Colonials. The horizontal stretch of ranch homes and the vertical stack of bi-levels and tri-levels.

Because you're inspired by your home's architecture or the vision of the one you're building, Spotlights[®] doorglass is for you. It's the finishing touch for the discerning homeowner who appreciates architecture and the spirit of good design.



Tudor Style: Pitched roofs, herringbone brickwork, tall mullioned windows, high chimneys, dormer windows.



Mid-Century Modern Style: Low pitched or flat roofs, walls of glass, natural and industrial materials, open floor plans looking out into nature.



Suburban Modern Style: Wide variety of traditional styles, re-interpreted into suburban context. Typically gabled roofs, wood or vinyl siding.

Eclectic Style: Characteristically unique, use of various styles, blended together into a single composition.

Keep It Real

Spotlights are true to the character of your home's aesthetics. Circuit, Clear, Clear Low E, Cubed, Frosted and Rain glass; perforated metal Chain Link inserts, and an architecturally authentic modern frame profile create the minimalist aesthetic and functional attributes you're wanting in your home.

The textured grain in Spotlights' frames is reminiscent of classic mid-century maple and birch furniture. The uniform and subtle grain provides a perfect surface for paint or stain.




Spotlights Glass Details



Chain Link (CHL)

The spirit of Modernism, which embraced man-made materials like Chain Link's metal, lives in this Spotlights glass.



Cubed (CU)

Cubed glass brings to life the symmetry and geometric patterns found in the architecture of the 1920s and 1930s. Grid patterns, glass blocks, and structure are celebrated in this glass style.



Circuit (CCT)

Mid-century Modern, Art Deco, and Contemporary all left their imprint on Spotlights' Circuit glass. Its eclectic styling with silkscreen glass and clear design elements suits a range of architectural home styles.



Clear (CL)

Clear glass stands the test of time when it comes to architectural styles and puts a focus on inside and outside views.



Frosted (FSB)

Frosted glass blends privacy with natural light, something that will find itself at home in any architectural style.

Rain (RN)

All that's missing is the patter of raindrops. Rain features a vertical pattern and textured surface that create the illusion of rain trickling down a window.



Clear Low-E (CL-LE)

Low-E glass puts the spotlight on performance. It keeps the cold air out in the winter and warm air out in the summer and reduces UV rays and the fading of wall coverings and fabrics they cause.

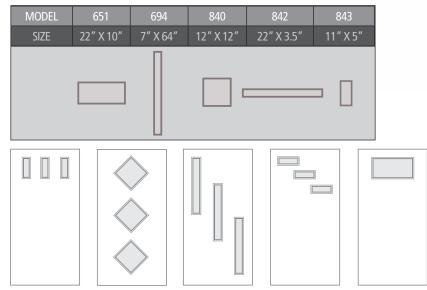
Fit The Bill

Spotlights gives you options that make it easier to meet your renovation and construction goals. Five doorglass sizes and seven glass options give you flexibility to create a unique look that complements the architecture of your home. Small and large glass sizes, horizontal and vertical shapes, and choices for the number, orientation, and type of glass give you plenty of flexibility for exactly the style, privacy, and price you desire.

11" x 5" Clear

7" x 64" Chain Link

7" x 64" Rain



22" x 3.5" Cubed

12" x 12" Frosted

Contractor of the owner of the owner.



22" x 10" Circuit

ALTERNATE CONFIGURATIONS

Heighten The Performance


Spotlights is constructed with performance features that style-savvy homeowners look for. Spotlights' FiberMate® molded and textured frame works equally well for painting or staining. FiberMate's material formulation out performs lesser quality frames: the frame's construction resists both warping and deformation from heat buildup and can be used with dark finishes.





Spotlights' compression foam tape seal construction eliminates the oozing and sticky mess of wet caulk products. The frame seal's design is also engineered to extend the life of your door frame. If damaged doorglass needs to be replaced, you can do so without having to replace the frame as well. The modern Spotlights frame with compression foam tape seal is removed from the door, damaged glass repaired or replaced, and the frame reinstalled. Insulated glass and a well-constructed frame unit make Spotlights energy efficient.

Seated screw hole plugs allow for easy alignment and match the frame's grain direction, resulting in a uniform, finished aesthetic.











Seated Screw Hole Plug

Screw Hole Plugs



Shown with 6 model 842-CU



Paintable



Stainable



Shown with Circuit Doorglass



Building Value Into Building Products* OL

215 East Roosevelt Ave., Zeeland, MI 49464 800.253.3900 www.odl.com

216136 (12/16)